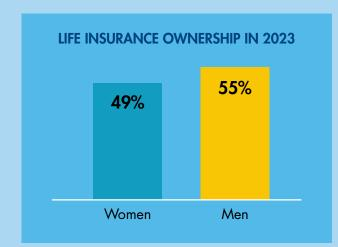
Women and Life Insurance



Women's Need for Life Insurance

44% of women say they need or need more life insurance.
This represents approximately
54 million adults.



Additionally, women make up **48%** of the workforce, according to the Bureau of Labor Statistics. Of women life insurance owners, **45%** obtained a policy through their employer.

Financial Concerns of Women:

- **47% of women** are concerned about having enough money for a comfortable retirement.
- **40% of women** are concerned about paying for long-term care services if they become unable to work or take care of themselves.
- 40% of women worry about being able to save for an emergency fund.



of women would be interested in a life insurance policy that would provide guaranteed income in retirement, but fewer than half of women are even aware such policies exist (46%).

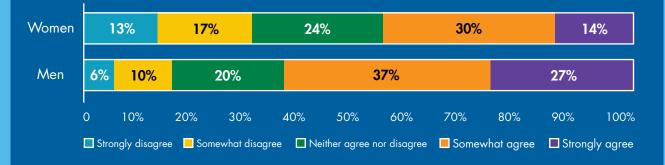
Educating and Engaging More Women

Lower confidence may be a barrier to purchase.



- Compared to 33% of men, just 22% of women would say they are "very" or "extremely" knowledgeable about life insurance.
- 27% of women say they are not comfortable with their knowledge of personal finances.
- Fewer than half of women are comfortable with the planning they or their household have done to achieve financial goals:





Misconceptions women have about life insurance:

I value hard work and don't feel that anyone should get richer from my life insurance policy: 25%

I can't personally benefit from life insurance: 24%

Life insurance is only for final expenses: 20%

Reasons women give for not owning life insurance:

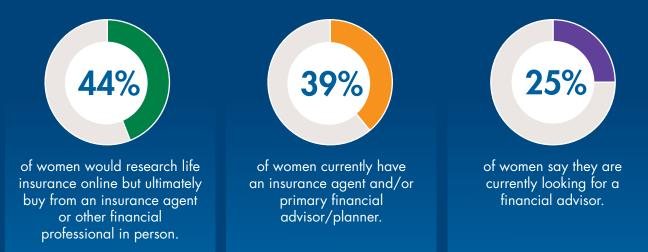
It's too expensive: 42%

Other financial priorities: 30%

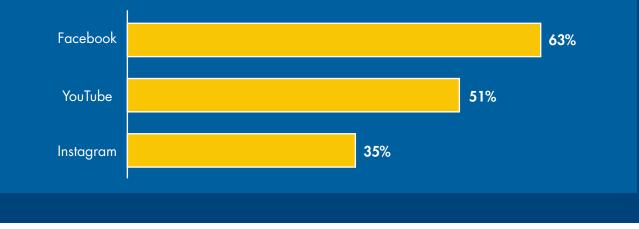
Not sure how much I need or what type to buy: 25%

However, **55%** of women do feel **confident** in their ability to manage finances.

How Women Prefer to Shop for Life Insurance



TOP 3 SOCIAL MEDIA SITES WOMEN USE TO FIND INFORMATION ON FINANCIAL PRODUCTS



Sources: 2023 Insurance Barometer Study, LIMRA and Life Happens; 2023 Gender, Generation, Wellness, and Stress, LIMRA; 2023 Labor Force Participation Rate — Women, U.S. Bureau of Labor Statistics.

Infographic may be reproduced in whole or in part if attributed to LIMRA.

0122-2024 ©2024 LL Global, Inc. All rights reserved.

