Working With Intermediaries 2.0 Producer Survey Results







Working With Intermediaries 2.0

Producer Survey Results

CONTACTS

LIMRA

Laura Murach Research Director Imurach@limra.com

Peter DeWitt Assistant Research Director pdewitt@limra.com

NAILBA

Dan LaBert Chief Executive Officer dlabert@nailba.org

ABOUT THE STUDY

LIMRA and NAILBA collaborated for a second consecutive year on a multicomponent research study to learn more about brokerage general agencies (BGAs) and independent marketing organizations (IMOs) in the United States. The goal was to gain a better understanding of the BGA/IMO marketplace, its composition, challenges, and opportunities.

This report focuses on producers placing business through intermediaries and complements *Inside the Intermediary 2.0* report.

In September – November 2022, the following studies were conducted:

- A survey of over 70 BGAs and IMOs
- A survey of 240 independent life insurance, health, and investment producers
- A survey of carriers with brokerage distribution

This combination of research allowed us to compare and contrast the perspectives of key stakeholders regarding the current state and future outlook of brokerage distribution.

This report is designed for ease of reading and use. The format is primarily graphs and charts to allow simple navigation throughout the report. It is divided into six sections:

- 1. Producer Profile
- 2. Practice Profile
- 3. Intermediary Contracts and Preferences
- 4. Products
- 5. Service and Support
- 6. Future Outlook

5 Key Takeaways



Producers with intermediary contracts place roughly **80 percent** of their total life business with a BGA or IMO



Service and product are **top reasons** why producers choose to work with an intermediary



On average, producers are **contracted with three intermediaries** and place about two thirds of their business with their top intermediary



Producers are most bullish on indexed UL and term life insurance products



As a whole, producers are **least satisfied** with marketing support and **most satisfied** with sales support provided from their contracted intermediaries

CONTENTS

Section 1: Producer Profile
Survey Respondents by Producer Type
Producer Tenure
Section 2: Practice Profile
Business Mix
Distribution of Life Insurance Business Written
Financial Planning/Wealth Management Services Offered to Clients
Section 3: Intermediary Contracts and Preferences
Why Producers Choose to Work With an Intermediary
Two-year Change in Intermediary Provided Services
Number of Intermediaries Contracted With
Number of Intermediaries Placed Business With Q3 YTD 2022
Largest Percent of Life Insurance Business Placed With Any One Intermediary9
Top Two Attractors to Primary Intermediary
Section 4: Three-Year Product Outlook10
Three-Year Sales Outlook for Life insurance Products
Three-Year Sales Outlook for Life insurance Product Features
Three-Year Sales Outlook for Annuity Products
Section 5: Service and Support
Sales Support Regularly Received From Contracted Intermediaries
Producer Satisfaction With Sales Support Regularly Received From
Contracted Intermediaries
Practice Support Regularly Received From Contracted Intermediaries
Levels of Producer Satisfaction With Practice Support Regularly Received
From Contracted Intermediaries
Producer Satisfaction With Marketing Support Regularly Received From Contracted Intermediaries
Levels of Producer Satisfaction With Marketing Support Regularly Received
From Contracted Intermediaries
Section 6: Future Outlook
Current Technology Investment
Producer views on the impact of M&A activity
Producer views on the future of doing business

Section 1: Producer Profile

Survey Respondents

- **238** total survey respondents split among:
- 180 Independent agents defined as producer or insurance broker not exclusively affiliated with any one carrier who places business through brokerage general agencies (BGAs) and/or independent marketing organizations (IMOs)
- 58 Independent financial advisors, such as an investment advisor representative or independent broker-dealer who has some life or annuity business placed through brokerage general agencies (BGAs) and/or independent marketing organizations (IMOs)

All producers in the survey primarily serve personal/individual customers and have contracts to place life insurance business with a BGA or IMO.

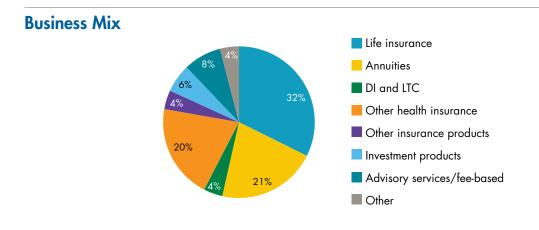
Respondents' Tenures

Minimum	1
Median	14
Average	17
Maximum	58

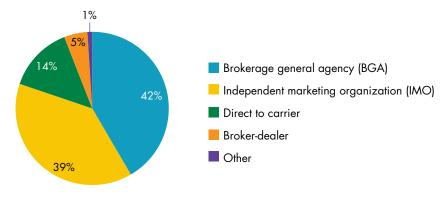


6 ©2022 LL Global, Inc., and NAILBA

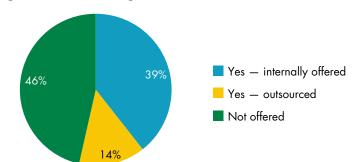
Section 2: Practice Profile



Distribution of Life Insurance Business Written



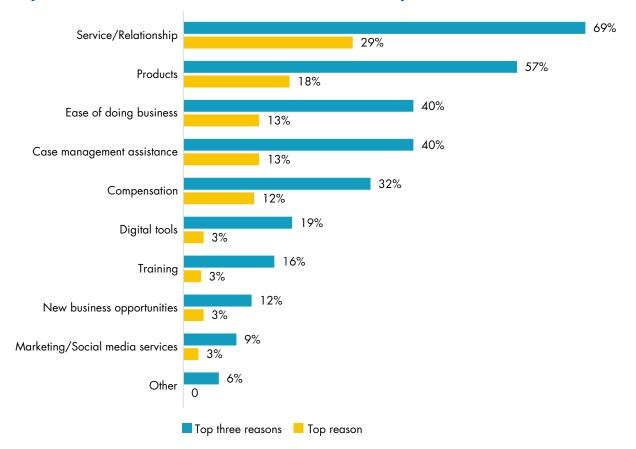
Totals might not add to 100 percent due to rounding, throughout the study



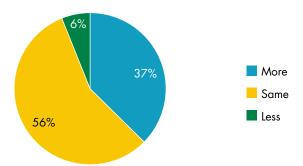
Financial Planning/Wealth Management Services Offered to Clients

Section 3: Intermediary Contracts and Preferences

Why Producers Choose to Work With an Intermediary



Two-year Change in Intermediary Provided Services



Number of Intermediaries Contracted With

Minimum	1
Median	2
Average	3
Maximum	25

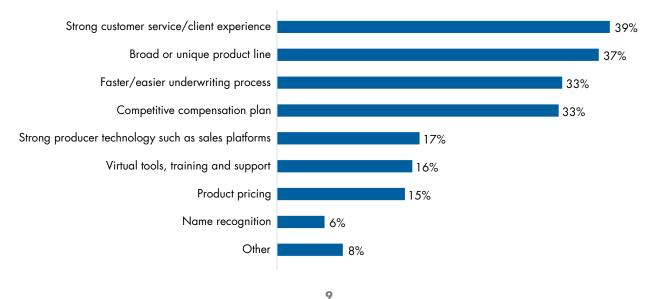
Number of Intermediaries Placed Business With Q3 YTD 2022

Minimum	0
Median	1
Average	2
Maximum	9

Largest Percent of Life Insurance Business Placed With Any One Intermediary

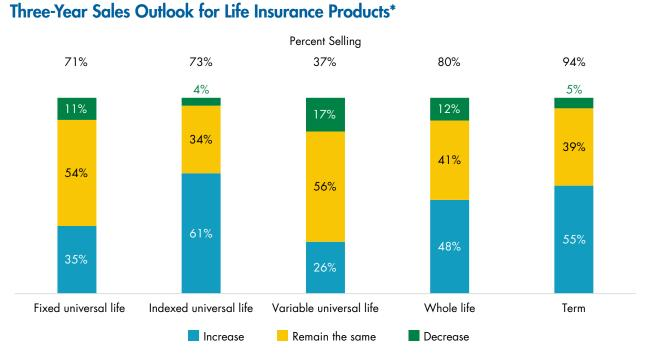
Minimum	0
Median	80%
Average	66%
Maximum	100%

Top Two Attractors to Primary Intermediary



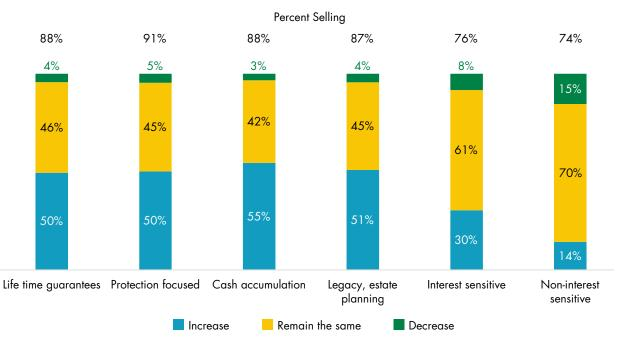
©2022 LL Global, Inc., and NAILBA

Section 4: Three-Year Product Outlook

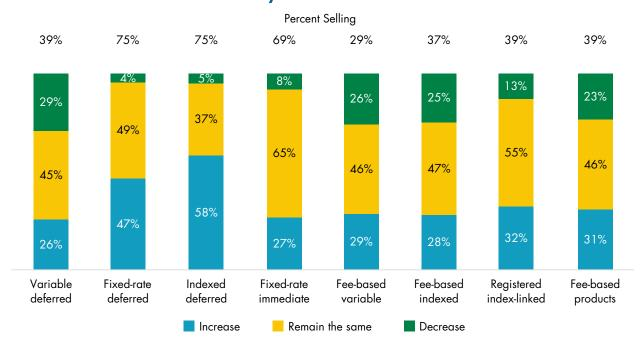


*Sales outlook based on only producers offering/selling life insurance products





*Sales outlook based on only producers offering/selling these life insurance product features



Three-Year Sales Outlook for Annuity Products*

*Sales outlook based on only producers offering/selling annuity products



Section 5: Service and Support

Sales Support Regularly Received From Contracted Intermediaries

	% Have the Tool	% Have and Use the Tool
New Business Development/Prospecting	96%	85%
Sales training	98%	88%
New product training and support desk	97%	93%
Advanced sales support/underwriting	99%	91%
Effective application status, tracking and reporting	98%	96%
Wholesaling support	90%	79%
Virtual technology training and support	95%	87%
Financial planning software	79%	61%

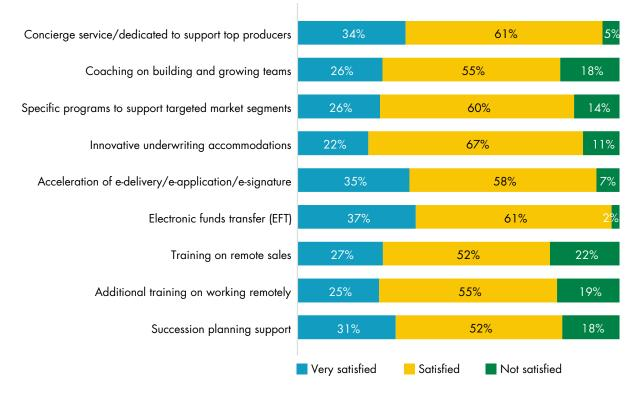
Producer Satisfaction With the <u>Sales Support</u> Regularly Received From Contracted Intermediaries

New Business Development/Prospecting	30%	58%	12%
Financial planning software	26%	57%	17%
Virtual technology training and support	28%	62%	10%
Wholesaling support	33%	59%	9%
Effective application status, tracking and reporting	37%	56%	7%
Advanced sales support/underwriting	39%	55%	7%
New product training and support desk	33%	60%	7%
Sales training	26%	65%	9%
	Very satisfied	Satisfied 📕 Not satisfied	

Practice Support Regularly Received From	m Contracted Intermediaries
--	-----------------------------

	% Have the Tool	% Have and Use the Tool
Concierge service/dedicated to support top producers	87%	73%
Coaching on building and growing teams	86%	61%
Specific programs to support targeted market segments	90%	73%
Innovative underwriting accommodations	91%	78%
Acceleration of e-delivery/e-application/e-signature	97%	91%
Electronic funds transfer (EFT)	95%	90%
Training on remote sales	91%	75%
Additional producer training on working remotely	85%	66%
Succession planning support	81%	61%

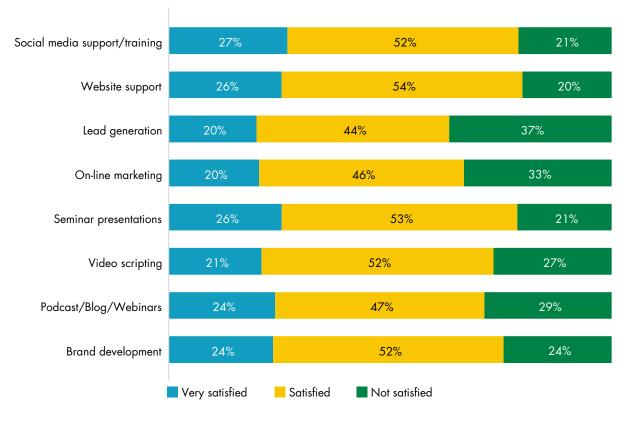
Levels of Producer Satisfaction With the <u>Practice Support</u> Regularly Received From Contracted Intermediaries



Producer Satisfaction With the <u>Marketing Support</u> Regularly Received From Contracted Intermediaries

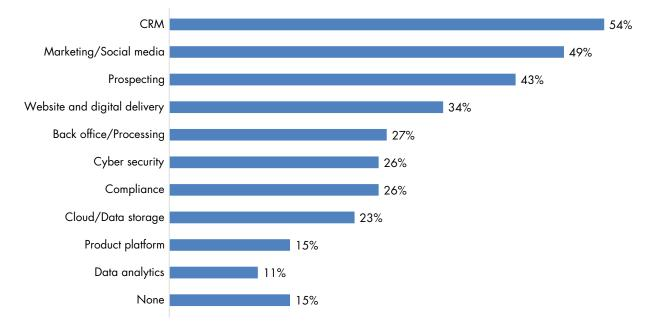
	% Have the Tool	% Have and Use the Tool
Social media support/training	86%	68%
Website support	88%	71%
Lead generation	87%	63%
On-line marketing	87%	63%
Seminar presentations	90%	66%
Video scripting	82%	54%
Podcast/Blog/Webinars	84%	54%
Brand development	84%	62%


Levels of Producer SatisfactionWith the <u>Marketing Support</u> Regularly Received From Contracted Intermediaries



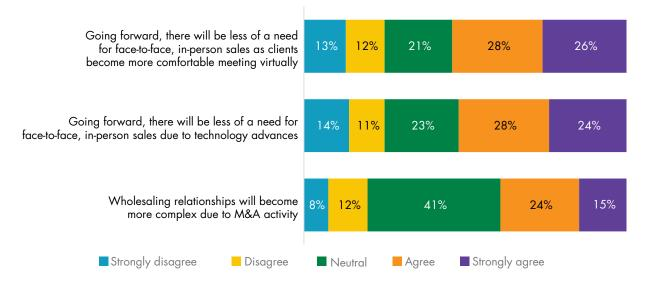
Section 6: Future Outlook

Current Technology Investments

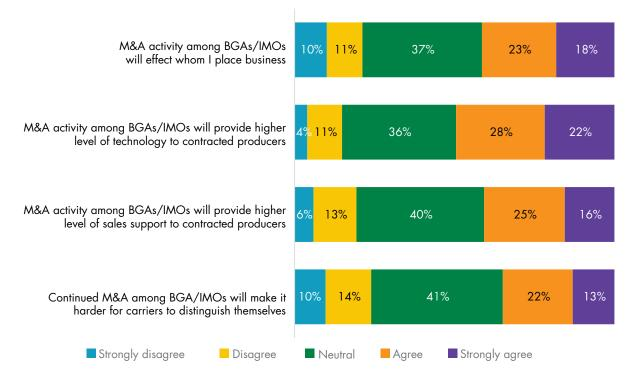




Producers' Views on the Future of Doing Business



Producers' Views on the Impact of M&A Activity



ABOUT LIMRA

Serving the industry since 1916, LIMRA offers industry knowledge, insights, connections, and solutions to help more than 700 member organizations navigate change with confidence.

Visit LIMRA at www.limra.com

ABOUT NAILBA, A FINSECA COMMUNITY

The National Association of Independent Life Brokerage Agencies, better known across the insurance industry as NAILBA, is the trade association representing independent brokers and brokerage general agencies (BGAs) committed to providing American consumers with various financial and retirement security products such as life and health insurance, annuities, and other supplemental benefits. In August 2022, NAILBA announced that it had merged with Finseca in pursuit of stronger brokerage distribution and accelerated efforts to reunify the financial services profession and had become NAILBA, a Finseca Community.

Visit NAILBA at www.nailba.org



©2022, LL Global, Inc., and NAILBA. All rights reserved.

This publication is a benefit of LIMRA membership. No part may be shared with other organizations or reproduced in any form without the written approval of LL Global and NAILBA, a Finseca Community.